

Waterloo Wall Mount Hands-Free Sensor Faucet with 4 3/8" Gooseneck Spout and 4" Centers

#750EFWM448

Item #: 750EFWM448	Qty:
Project:	_
Approval:	Date:





Spout Length 43/8 Inches Faucet Width 6 1/4 Inches 9 3/4 Inches Faucet Height Adjustable Sensor Range 1 Inches 8 Inches **Battery Type** AΑ **Faucet Centers** 4 Inches Chrome Finish Flow Rate 2.2 GPM Included Flex Inlets

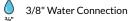
Features


- 2.2 GPM flow rate
- Wall-mounted with 4" mounting studs, (1) 30" supply line to connect spout and control module
- Mixing valve, (2) 18" stainless steel supply lines, 1/2" NPSM x 3/8" female fittings
- Solid chrome-plated brass construction for long life
- Includes AC adapter

Certifications



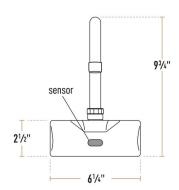


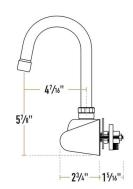




Technical Data	
Features	ASME A112.18.1-2018 / CSA B125.1-18 Hands Free Massachusetts Accepted Plumbing Product NSF/ANSI 372 NSF/ANSI 61
Material	Brass
Mounting Holes Required	2 Mounting Holes
Mounting Style	Wall Mounted
Power Type	AC Adapter Battery
Pressure Rating	60 PSI
Spout Clearance	5 7/8 Inches
Spout Type	Gooseneck
Temperature Rating	194 Degrees F
Туре	Touchless Faucets
Water Inlet Size	3/8 Inches

Plan View





Notes & Details

This Waterloo wall-mounted hands-free sensor faucet is the perfect solution when you need a dependable water fixture for your facility's restrooms and hand-washing areas! It features a 4 3/8" long gooseneck spout on a base with 4" adjustable centers, to provide a contemporary and refined look wherever it's installed.

It has an infrared proximity sensor with a 30 second timeout feature and an adjustable range of 1"-8". Because a sensor activates the water flow, it has several advantages over a traditional handle-style faucet. It is hands-free, which reduces the opportunity for germs to length, and it also prevents the faucet from running when it's not needed, which helps to cut down on your water bill.

The UL certified AC adapter with a Level VI efficiency rating is included to provide power for the faucet's control module, which installs below the countertop and connects to the faucet with an elbow and a 30" flexible supply line. Or, you can also use (4) AA batteries if an outlet isn't convenient, and to provide backup power in case of an outage. A mixing valve also allows you to easily set the output temperature to the desired level. This prevents burned hands from water that is too hot, while still ensuring that the water is warm enough for users to effectively wash their hands. A pair of 18" flexible stainless steel connectors with 1/2" NPSM female x 3/8" female compression fittings connect the mixing valve to your building's water lines.

Waterloo sensor faucets provide the industry-leading quality you expect. With heavy chrome-plated brass faucet bodies and certifications from a wide range of national and local regulatory agencies, you can install this model with confidence. And to give you total peace of mind, it comes with a 3-year replacement warranty.

▲ WARNING: This product can expose you to chemicals including lead, which are known to the State of California to cause cancer and birth defects or other reproductive harm. For more information, go to www.p65warnings.ca.gov.