SANI-LAV PRODUCTS

2-Person Floor Mount Stainless Steel Wash Station

Model	
54F0	

Product Specifications

Constructed from welded #16 gauge type 304 stainless steel. The front, bottom and back are formed from a single sheet with a rolled rim on front and sides. Exposed surfaces have a blended uniform satin finish.

Outside Dimensions	40" x 20" x 45" High
Inside Bowl Size	37" x 16-1/2" x 8" Deep
Back Splash Height	10"
Faucet Mounting Holes	7/8" Dia.
Drain Opening	2"
Finish	Satin
Strainer	1-1/2" Dia. Duo Basket Strainer

Includes

- (1) Floor mount wash station
- (1) Leg assembly set
- (4) Washers and nuts for connecting sink to leg assembly set
- (1) Strainer assembly with basket

Product Compliance

NSF/ANSI 2 Food Equipment





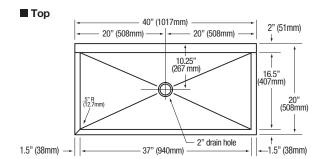
Project:
Contact:
Date:
Approval:
Notes:

Part: _____ Quantity: _____

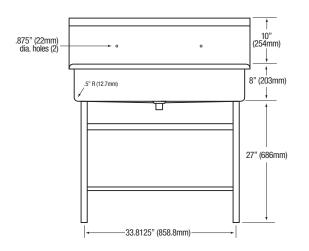


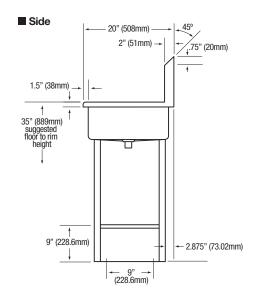


2-Person Floor Mount Stainless Steel Wash Station Model 54F0

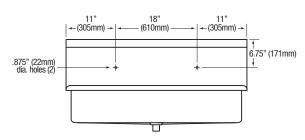


■ Front





■ Hole Configurations



■ Floor Mounting Detail

