SANI-LAV COLUMBIA PRODUCTS

Floor Mount Stainless Steel Sink

Model	Flow-Rate	
503FL	Standard 2.0 GPM	
503FL-0.5	Low-Flow 0.5 GPM	

Product Specifications

Deep drawn from heavy duty 18-gauge type 304 stainless steel with large rounded corners. Exposed surfaces have an electropolished finish to enhance resistance to corrosion, reduce any bacterial growth and make for easier cleaning.

Outside Dimensions	19" x 18" x 41-1/2" High	
Inside Bowl Size	17" x 14" x 7" Deep	
Back Splash Height	9-1/2"	
Side Splash Height	9-1/2"	
Water Activation	Manual Faucet with 4" Handles	
Faucet Mounting Center	8"	
Flow Rate	2 GPM	
Inlet Connections	1/2" Male NPT	
Drain Opening	2"	
Finish	Electropolished	
Strainer	1-1/2" Dia. Duo Basket Strainer	

Includes

- (1) Sink bowl
- (1) Pedestal base
- (1) Set of 6 mounting nuts to attach bowl to pedestal base
- (1) 8" on center faucet
- (1) Faucet mounting kit Model SMK
- (1) Strainer assembly with basket

Product Compliance

NSF/ANSI 2 Food Equipment NSF/ANSI 61, Section 9 ASME A112.18.1/CSA B125.1





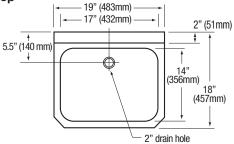


Part:	Quantity:
Project:	
Contact:	
Date:	
Approval:	
Notes:	

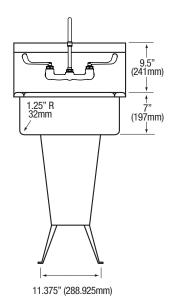


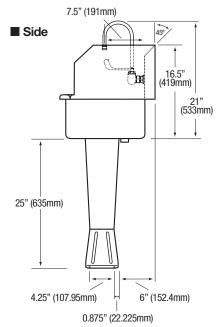
Floor Mount Stainless Steel Sink Models 503FL and 503FL-0.5



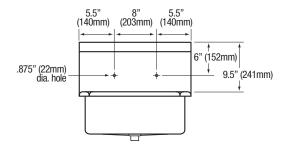


■ Front

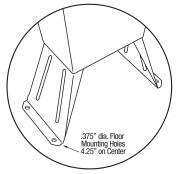




■ Hole Configurations



■ Floor Mounting Detail



■ Supply Line Detail

