
| Project: | Date: | Approval: | Qty: | Item #: 600WT30X48BS |
|----------|-------|-----------|------|----------------------|
| | | | | |



Regency 30" x 48" 16-Gauge 304 Stainless Steel Commercial Open Base Work Table with 4" Backsplash

#600WT30X48BS







Technical Data

| Length | 48 Inches | |
|---------------------|--|--|
| Width | 30 Inches | |
| Height | 38 Inches | |
| Backsplash Height | 4 Inches | |
| Work Surface Height | 34 Inches | |
| Backsplash | With Backsplash | |
| Configuration | Straight | |
| Features | ADA Compliant Customizable Height NSF Listed | |

Features

- 16-gauge type 304 stainless steel top offers greater durability and corrosionresistance than type 430
- Features a 4" backsplash with 1" return
- 600 lb. weight capacity
- Boasts a 30" x 48" work surface
- Open base allows for additional storage space and adjustable feet provide stability

Certifications



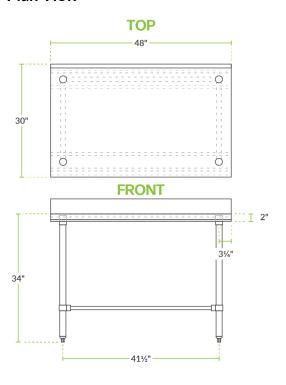
ADA Compliant

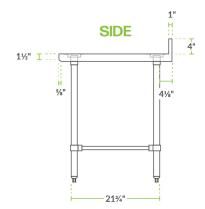


Technical Data

| Gauge | 16 Gauge |
|----------------------|-----------------------------|
| Leg Construction | Stainless Steel |
| Number of Legs | 4 Legs |
| Product Type | Kitchen & Dining Essentials |
| Size | 30" x 48" |
| Stainless Steel Type | Type 304 |
| Table Style | Open Base |
| Tabletop Material | Stainless Steel |
| Top Capacity | 600 lb. |
| Usage | Standard Duty |

Plan View





Notes & Details

This Regency 30° x 48° stainless steel commercial open base work table is a versatile addition to your kitchen. Constructed from durable, easy-to-clean 16-gauge, 304-series stainless steel, this work table offers superior corrosion resistance and durability compared to other work tables made of 18-gauge stainless steel. Due to its all-stainless steel construction, it's built to withstand the daily tasks in your restaurant, cafe, or bakery. Great for rolling out dough or chopping fruits and vegetables, you can provide your staff with additional work space to complete tasks efficiently. To protect your walls during food prep, this work table features a 4° backsplash with a 1° return.

With the ability to hold up to 900 lb. of evenly distributed weight and an open base that allows for additional storage, you can make the most of the space in your kitchen. Plus, a height of 34" allows you to can create a comfortable work station for your employees. For increased stability, this work table includes $1\,1/4$ " diameter stainless steel cross bracing and (4) $1\,5/8$ " diameter stainless steel legs. Adjustable, stainless steel bullet feet allow you set up your table to best fit your needs.

WARNING: This product can expose you to chemicals including Lead and Nickel, which are known to the State of California to cause cancer and birth defects or other reproductive harm. For more information, go to www.p65warnings.ca.gov.