

## Regency Wall-Mounted 18" x 17 1/2" Hand Sink with 1 **Single-Inlet Faucet**

#600HSMSE1818





- Rugged 16 gauge type 304 stainless steel sink and solid chrome-plated brass faucet • built for long li
- Sink punched with 1 set of single-holes for wall mounted faucets •
- Faucet designed with 6 3/16" gooseneck spout, 0.5 GPM flow rate •
- Brackets, mixing valve, supply lines, and elbows provided for easy installation •
- Package includes hand sink and hands-free sensor faucet •

## Certifications







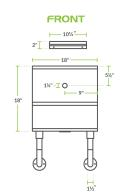
### **Technical Data**

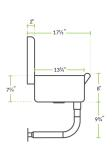
Length	18 Inches
Width	17 1/2 Inches
Height	20 Inches
Spout Length	6 3/16 Inches
Bowl Depth	8 Inches
Backsplash Height	10 Inches
Faucet Height	11 1/8 Inches
Backsplash	With Backsplash
Basket Drain Size	3 1/2 Inches
Bowl Front to Back	13 3/4 Inches

## **Technical Data**

Bowl Left to Right	18 Inches
Color	Silver
Faucet Centers	Single
Features	Hands Free Multi-Station
Flow Rate	0.5 GPM
Gauge	16 Gauge
Included	Faucet Flex Inlets
Installation Type	Wall Mounted
Material	Stainless Steel
Number of Compartments	1 Compartment
Number of Drainboards	None
Number of Faucets	1 Faucets
Plug Type	NEMA 1-15P
Spout Clearance	6 5/8 Inches
Spout Type	Gooseneck
Stainless Steel Type	Type 304
Туре	Hand Sinks
Water Inlet Size	1/2 Inches 3/8 Inches

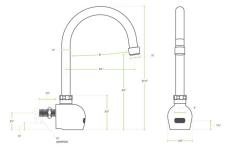
# **Plan View**





SIDE





## Notes & Details

Maintain a sanitary environment in your auto garage, distribution center, or manufacturing facility by giving your employees a convenient way to quickly wash their hands with this Regency single-hole hand sink with hands-free sensor faucet! Made of rugged 16 gauge type 304 stainless steel, the sink is not only rust- and corrosion-resistant, it's extremely durable and built for everyday commercial use. This wall mounted sink station includes 1 set of holes for single-hole faucets. The spacious 8" deep sink bowl is designed to maintain cleanliness in your business and prevent the spread of germs.

For ease of use on day one, this package includes a Waterloo EFWM wall-mounted hands-free sensor faucet. It features an 6 3/16" high gooseneck spout on a single hole base to provide a contemporary and refined look wherever it's installed. Because a sensor activates the water flow, it has several advantages over a traditional handle-style faucet. It is hands-free, which reduces the opportunity for germs to spread, and it also prevents the faucet from running when it's not needed, which helps to cut down on your water bill. A mixing valve also allows you to easily set the output temperature to the desired level. This prevents burned hands from water that is too hot, while still ensuring that the water is warm enough for users to effectively wash their hands. As an added bonus, these sensor faucets are NSF61/372 compliant.

Designed for wall mounting, the sink comes with (2) 1 5/8" tubular wall brackets and 2 stainless steel Z brackets. A 10" high back splash protects your walls from splashing and water damage, and a 3 1/2" drain basket keeps your drains clog-free. For faucet installation, an AC adapter is provided to power the faucet's control module, which installs below the countertop and connects to the faucet with an elbow and a 30" flexible supply line. You can also use (4) AA batteries if an outlet isn't convenient, and to provide backup power in case of an outage. A pair of 18" flexible stainless steel connectors with 1/2" NPSM female x 3/8" female compression fittings connect the mixing valve to your building's water lines.

#### Kit Includes:

- (1) Regency 18" x 17 1/2" single-hole multi-station hand sink for 1 wall mounted faucet

- (1) Waterloo EFWM wall-mounted hands-free sensor faucet with 6 3/16" gooseneck spout

WARNING: This product can expose you to chemicals including lead, which are known to the State of California to cause cancer and birth defects or other reproductive harm. For more information, go to www.p65warnings.ca.gov.