


95 DURAPAN™ Compact Washing Machine Pan



Design features:

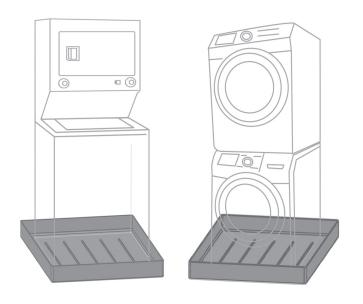
- Durable Structural Thermoplastic 24 1/2" x 24 1/2" x 2 1/4"
- Designed as a solid washer pan for compact combination and stacked washer/dryers in high rises, apartments and condos
- High strength, impact-resistant molded pan features a 2 1/4" tall curb with a 1" 90 degree PVC elbow drain fitting for drainage
- Protects from water damage
- Prevents washer from marring the floor surface
- Mold/mildew resistant and easy to clean
- Installs easily

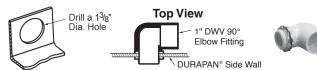
Specifications

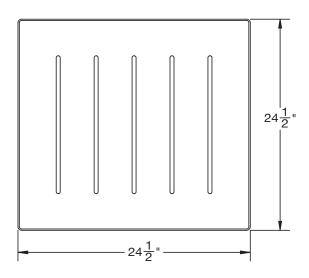
Model	Drain Position	Overall LxWxH*	Inside LxWxH*
95	Side/Back Wall	24 1/2" x 24 1/2" x 2 1/4"	24" x 24" x 2"

*L=Length (left to right); W=Width (front to back); H=Height (from floor surface)

Includes a solvent weld 90 degree PVC elbow fitting which can be positioned anywhere on the side or back walls. The elbow connects with 1" PVC pipe (not included) to enable access to remote drain.







General: Furnish and install as shown on plans DURAPAN™ Washing Machine Pan, Model 95, as manufactured by E. L. Mustee & Sons, Inc. One-piece molded Structural Thermoplastic. Shoulder will be no less than 2 1/4" high. Shall include drain assembly for connection to 1" 90 degree PVC elbow drain fitting. Color: White.



E.L. Mustee & Sons, Inc. • 5431 West 164th Street • Brook Park, OH 44142 • Phone: 216.267.3100 • Fax: 216.267.9997 E-mail: info@mustee.com. • Web: www.mustee.com • Proudly made in the USA