WOOD 🕢 STONE



WS-GPL-2436-CT01 model shown.

FEATURES

- Two Heat Zones
- Temperature Range of 150° F to 650° F
- Stainless Steel Backsplash
- Removable Drip Tray
- Optional Stand with Casters Available

GAS PLANCHA 24" HIGH-TEMPERATURE GRIDDLE



Job	Ν	Ja	me	è

Model	WS-GPL-2436-CT01
ltem#	

A high performance alternative to a standard flat top griddle, the Wood Stone Gas Plancha brings the power and caramelization of a gas charbroiler to a direct contact cooking surface. The highly engineered Gas Plancha delivers heat when and where it is needed with two thermostatically controlled and individually adjustable zones. This allows the Wood Stone Gas Plancha to support a range of cooking temperatures simultaneously.

The 3/4-inch thick smooth steel cooking surface is heated by two 30,000 BTU/hr burners. The Gas Plancha utilizes an amazingly responsive proprietary control system developed by Wood Stone, which provides uniform, consistent temperature control across the entire cook surface. Heat-recovery is fast, even under the most demanding loads.

The surface of the Gas Plancha can be used like a griddle as a direct contact cooking surface for searing or sautéing. With a temperature range from 150° F to 650° F, it's well suited to a wide variety of culinary applications with higher temperature ranges, allowing you to achieve the color and flavor of a chargrill.

The Gas Plancha features a small footprint that measures 24 inches x 36 inches with a 24-inch x 24-inch cooking surface. Supported by four legs, it is intended for installation on a suitable countertop or on the optional stand with front locking casters, available from Wood Stone.

The Gas Plancha must be vented with a Listed Type 1 exhaust hood, or one constructed in accordance with NFPA 96 and all relevant local and national codes.

The Gas Plancha arrives completely assembled, ready to install, and is made in the USA.

Note: At this time, this product is only available in North America.





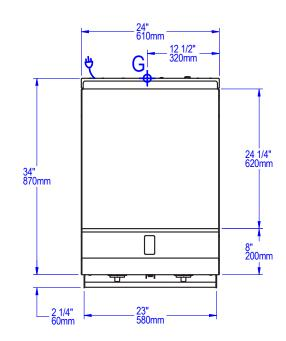
Wood Stone Corporation 1801 W. Bakerview Rd. Bellingham, WA 98226 USA info@woodstone-corp.com woodstone-corp.com

REVISED: SUMMER 2022

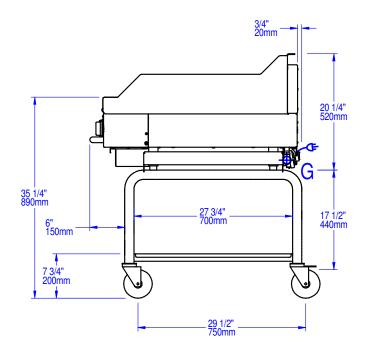
An ongoing program of product improvement may require us to change specifications without notice.



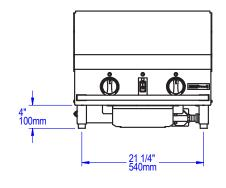
PLAN VIEW



SIDE VIEW W/ OPTIONAL STAND



FRONT VIEW



UTILITIES SPECIFICATIONS

GAS

3/4 inch gas inlet (FNPT) 60,000 BTU/hr - Natural Gas (NG) OR

60,000 BTU/hr - Propane (LP)

Maximum gas inlet pressure: 1/2 psi (14 inches W.C.)

ELECTRICAL

120 VAC, 0.4A, 50/60 Hz, 1 Phase Equipped with a NEMA 5-15P plug for use with a standard 120 VAC, 15 A or 20 A outlet.

Refer to data plate when installing.

12 3/4" 320mm 8 3/4" 220mm 21" 520mm 4 1/4" 110mm

VENTING INFORMATION

SIDE VIEW

The Wood Stone Gas Plancha must be vented with a Listed Type 1 exhaust hood, or one constructed in accordance with NFPA 96 and all relevant local and national codes. This appliance must be vented in accordance with all relevant local and national codes, and in a manner acceptable to the authority having jurisdiction.

Unit Shipping Weight: 335 lbs / 152 kg





t. 360.650.1111 tf. 800.988.8103 f. 360.650.1166

Wood Stone Corporation 1801 W. Bakerview Rd. Bellingham, WA 98226 USA info@woodstone-corp.com woodstone-corp.com

REVISED: SUMMER 2022 An ongoing program of product improvement may require us to change specifications without notice.





78 **A WARNING**