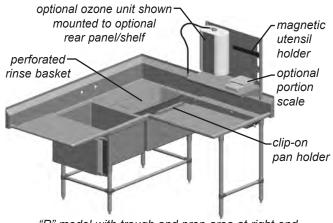


Profit from the Eagle Advantage®

# **Specification Sheet**

### **Short Form Specifications**

Eagle Spec-Master® FNP Series Two-Compartment Prep Sink with Corner Design, model\_ \_. Unit constructed of 14/304. 18-8 stainless steel throughout. Sink bowls fabricated with %" radius, with 14" water level. Drainboard "V" creased for positive drainage. Prep area with 6"-wide slanted trough and two flush nozzles. 9½" high backsplash with 1" upturn and tile edge. Legs to be 1\%" O.D., stainless steel, with stainless steel gussets, stainless steel crossbracing and adjustable stainless steel bullet feet.



"R" model with trough and prep area at right end -shown with optional ozone unit

### **Options / Accessories**

- ☐ Lever drain ☐ Lever drain with overflow ☐ Twist handle drains Overflow hole ☐ Sink kits □ Faucets ☐ Portion scale
- Polyboard sink covers ☐ Stainless steel sink covers ☐ Rear panel/shelf (factory-
- ☐ Disposer collar

- ☐ Disposer switch bracket
- ☐ Undercounter refrigeration ☐ Waste disposal unit
- ☐ Trough nozzle flow controls
- ☐ Additional trough locations
- ☐ Ozone unit
- installed through backsplash)

### Features:

- Sink with prep area.
- Multi-polyboard assembly, affixed to sink bowl in drainboard area, includes three colored polyboards.
- Includes magnetic utensil holder, custom-fit rinse basket, and removable bun pan holder.

# **EAGLE GROUP**

100 Industrial Boulevard, Clayton, DE 19938-8903 USA Phone: 302-653-3000 • Fax: 302-653-2065 www.eaglegrp.com

Foodservice Division: Phone 800-441-8440 MHC/Retail Display Divisions: Phone 800-637-5100

For custom configuration or fabrication needs, contact our SpecFAB® Division. Phone: 302-653-3000 • Fax: 302-653-2065 • e-mail: guotes@eaglegrp.com

Item No.:	
Project No.:	
S.I.S. No.:	

# Spec-Master® FNP Series Coved **Corner Two-Compartment Prep Sinks with Corner Design**

#### MODELS:

□ FNPCR2840248T □ FNPCL2840248T □ FNPCR284021848T ☐ FNPCL284021848T □ FNPCR284022448T ☐ FNPCL284022448T

- Prep area with 6" (152mm)-wide slanted trough supplied with two flush nozzles.
- Optional rear panel/shelf is factory-installed through backsplash in prep area of sink (see illustration).
- Drainboard, prep area, backsplash and rolled rims are integrally welded 14 gauge type 304 stainless steel.
- All rolled edges are highlighted for enhanced appearance.
- 9½" high backsplash with 1" upturn and tile edge.
- 1½" (29mm) faucet holes punched on 8" (203mm) centers.

# Base:

- Legs: 1\%" (41mm)-diameter stainless steel tubing with stainless steel gussets and fully adjustable stainless steel
- Crossbracing: Adjustable, 11/4" (32mm)-diameter stainless steel; running left-to-right and front-to-back.
- Leg locations fall directly under sink bowl, providing increased stability and maximum weight support.
- Additional leg locations and crossbracing under prep area and drainboards longer than 24" (610mm).
- Leg gussets welded to a die-cut heavy-gauge stainless steel reinforcing corner plate.

#### Sink Bowls:

- 14 gauge type 304 stainless steel.
- 14" (356mm) water level, 17" (432mm) flood level.
- Sink compartments fabricated with a \%" (41mm) radius. using state-of-the-art seamless welding techniques.
- Basket-type waste drain fits sink bowl's 3½" (89mm) opening and features 1½" (38mm) outlet.





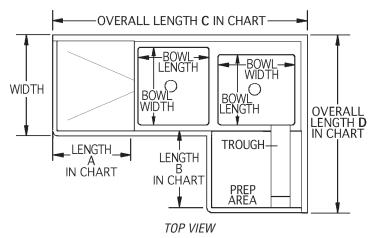


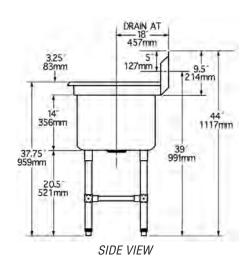
EG20.63 Rev. 04/13



Item No.:	
Project No.:	
S.I.S. No.:	

# Spec-Master® FNP Series Coved Corner Prep Sinks —Two-Compartment, with Corner Design





	trough & prep	Bow L DimENs io Ns			Dr AiNBD LENGTH A		Pr EP Ar EA LENGTH B		width		ovEr ALL Di LENGTH C		IMENS IO NS		
	•	width		length		^		ь		widili		1		, U	
model #	area located	in.	mm	in.	mm	in.	mm	in.	mm	in.	mm	in.	mm	in.	mm
FNPCL2840248T	at left end	28″	711	20"	508	n/	'a	48″	1219	35″	889	56½"	1435	81″	2057
FNPCR2840248T	at right end	28″	711	20"	508	n/	'a	48″	1219	35″	889	56½"	1435	81″	2057
FNPCL284021848T	at left end	28″	711	20"	508	18″	457	48"	1219	35″	889	73″	1854	81″	2057
FNPCR284021848T	at right end	28″	711	20"	508	18″	457	48"	1219	35″	889	73″	1854	81″	2057
FNPCL284022448T	at left end	28″	711	20″	508	24"	610	48″	1219	35″	889	79″	2007	81″	2057
FNPCR284022448T	at right end	28″	711	20"	508	24"	610	48"	1219	35"	889	79″	2007	81"	2057

Units with 30" and 36" drainboards ("LENGTH A") also available.

**EAGLE GROUP** 

100 Industrial Boulevard, Clayton, DE 19938-8903 USA

Phone: 302-653-3000 • Fax: 302-653-2065

www.eaglegrp.com

Foodservice Division: Phone 800-441-8440

MHC/Retail Display Divisions: Phone 800-637-5100

Printed in U.S.A. ©2013 by Eagle Group

Rev. 04/13