# REACH-IN REFRIGERATOR

## **Model: 2RESNHD**

Natural Refrigerant R-290 Model

## 2-Section Extra-Wide Reach-In Refrigerator with Half Doors Shallow Depth

**2RESNHD** - Stainless steel front, aluminum end panels and interior

2RESNSAHD - Stainless steel exterior, aluminum interior

2RESNSSHD - Stainless steel exterior and interior

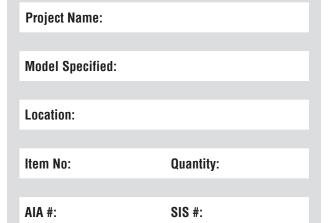


## **Options and Accessories**

(upcharge and lead times may apply)

(aponargo ana roa	a timoo may appryy
Stainless steel case back	Special electrical req. (consult factory)
Additional epoxy coated steel shelves	Rehinging of door (consult factory)
Chrome or stainless steel shelves	Hinged glass door (consult factory)
Adjustable legs	Standard depth (consult factory)
Custom laminates	Correctional Facility Options
Full doors	One way security screws
Pass-Thru (consult factory)	Locking hasp (lock not included)
Wine Rack	Stainless steel mesh cover
Heavy duty pilaster strips	Coverless hinges

Consult factory for other model configurations, options and accessories.



## **Standard Model Features**

#### **REFRIGERATION SYSTEM**

Self contained, performance rated refrigeration system

Natural, environmentally safe, high efficiency R-290 refrigerant<sup>1</sup>

Automatic, electric condensate evaporator

Expansion valve system

#### **CABINET ARCHITECTURE**

3" non-CFC polyurethane foam insulation

Smooth, polished chrome workflow door handles

Cam action, lift off hinges

Self-closing doors

Magnetic snap in Santoprene™ door gaskets

Cylinder lock in each door

Heavy duty, epoxy coated steel shelves

5" casters

#### **MODEL FEATURES**

LED interior lighting

Electronic controller with digital display & hi-low alarm Off-cycle defrost

<sup>1</sup> R-290 refrigerant meets all federal and state regulatory requirements.



**Toll-Free: 800-523-7138** Phone: 215-244-1400 Fax: 215-244-9579

539 Dunksferry Road Bensalem, PA 19020 www.continentalrefrigerator.com

APPROVAL:

# **Model Specifications**

DIMENSIONAL DATA	
Net Capacity (cubic feet)	40 (1133 cu I)
Width, Overall (inches)	57 (1448 mm)
Depth, Overall (inches) (including handles)	29 ½ (743 mm)
Depth (inches) (less doors)	25 % (657 mm)
Depth (inches) (doors open 90°)	51 ½ (1299 mm)
Clear Door Width (inches)	21 % (556 mm)
Clear Half Door Height (inches)	27 ½ (699 mm)
Height, Overall (inches) (including 5" casters)	82 ½ (2089 mm)
Number of Doors	4
Number of Shelves	6
Shelf Area (square feet)	40.8 (3.8 sq m)

#### **REFRIGERANT DATA**

Condensing Unit Size (H.P.)	1/3+
Capacity (BTU per hour)*	2560

#### **ELECTRICAL DATA**

Voltage (International)	115/60/1 (220/50/1)
Feed Wires (including ground)	3
Total Amps (International)	8.1 (4.9)
10 ft. Cord/Plug [attached] (International)	Yes (No)

#### **SHIPPING DATA**

Height - Crated (inches)	85 ½ (2172 mm)
Width - Crated (inches)	64 (1626 mm)
Depth - Crated (inches)	42 (1067 mm)
Volume - Crated (cubic feet)	133 (3766 cu I)
Weight Std - Crated (pounds)	520 (236 kg)
Weight SS - Crated (pounds)	545 (247 kg)

\* Rating @ +25°F evaporator, 90°F ambient

Figures in parentheses reflect metric equivalents rounded to the nearest whole unit.



Equipped with one NEMA-5-15P Plug (varies by country)

# Continental® Refrigerator

**Toll-Free: 800-523-7138** Phone: 215-244-1400 Fax: 215-244-9579

539 Dunksferry Road Bensalem, PA 19020 www.continentalrefrigerator.com

Due to our continued efforts in developing innovative products, specifications subject to change without notice.

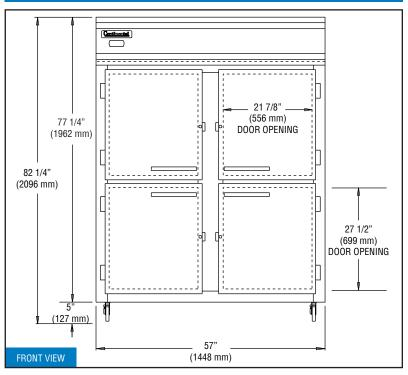


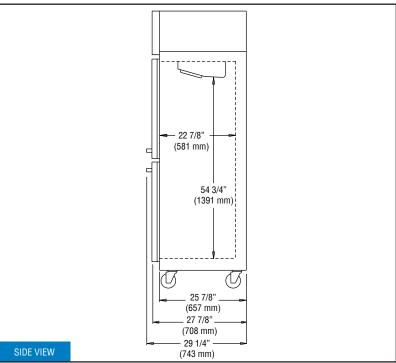




© Copyright 2021. Continental Refrigerator. A Division of National Refrigeration & Air Conditioning Products, Inc.

## **Model Plan Views**





**IMPORTANT NOTE:** If the cabinet is located directly against a wall and/or under a low ceiling, a <u>minimum</u> clearance of 12" is required on top and 3" on sides and rear.