

ITM2-48

ISLAND TAKEOUT MERCHANDISER



• Freestanding, self-service merchandiser designed to provide quality hot packaged foods with minimum labor costs.

- Lighted display maximizes visual merchandising — promotes impulse sales.
- Heat source radiates from the base and the upper canopy with adjustable temperature settings.
- Concealed power and temperature switches are easily accessible to the operator.
- Angled canopy on two sides adds to the clean streamlined look.
- Bumpers on two sides of the unit provide extra protection against damage from shopping carts.

ITM2-48 (Standard)

20 gauge stainless steel island base features bumpers on two sides, comes standard with two (2) black painted side panels and two (2) black painted adjustable shelves. An easy to clean hard coat anodized heat plate is surrounded by 2-1/2" (64mm) removable heat guards. The overhead canopy is supported by two (2) side supports, enclosing six (6) flood lamps and is surrounded by four (4) removable tinted lexan heat guards. Two (2) toggle switches located beneath the canopy control the power (ON/OFF) and the heat plate temperature (LOW/MEDIUM/HIGH). The base is furnished with four (4) 5" (127mm) casters, 2 rigid, and 2 swivel with brake.

	MODEL	ITM2 48/CT.	Countartan	Island Take-out	Morchandicor	18" wide
1 1		11 1/1/-48/(11	Commerion	isiana Take-ami	Merchandiser	45 1/1/1/16

	MODEL	ITM2-48:	Floor S	Standing	Island	Take-out	Merc	handiser	. 48'	" wid	le
--	-------	----------	---------	----------	--------	----------	------	----------	-------	-------	----



ANSI/NSF 4



FACTORY INSTALLED OPTIONS

- Electrical Choices ➡ Specify Voltage:
 - □ 120V
 - □ 230V
- System Decorator Base (floor standing)
 - **⇒** Specify model:
 - ☐ Standard includes stainless steel base, black side panels, and two (2) black adustable shelves.
 - ☐ Deluxe features black formica end panels and black painted canopy, four (4) wooden adjustable shelves and two (2) removable wooden side baskets.
- Panel Color Choices
 - **⇒** Specify color:
 - ☐ Black, standard
 - ☐ Stainless Steel, optional
 - ☐ Custom Color, optional
- Full Side Guards, Lexan

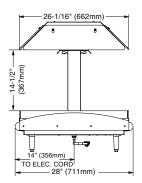


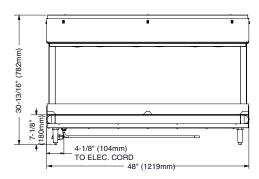
W164 N9221 Water Street • P.O. Box 450 • Menomonee Falls, Wisconsin 53052-0450 • U.S.A. PHONE: 262.251.3800 800.558.8744 U.S.A./CANADA FAX: 262.251.7067 800.329.8744 U.S.A. ONLY

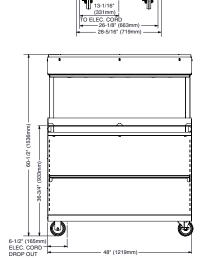


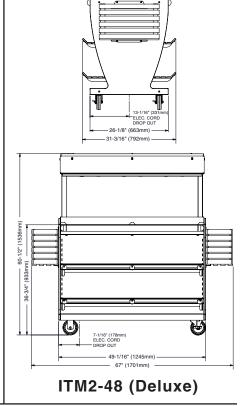
ITM2-48

ISLAND TAKEOUT MERCHANDISER









ITM2-48/CT

ITM2-48 (Standard)

WEIGHT

ITM2-48/CT ITM2-48 (Std.) ITM2-48 (Dlx.)

NET: CONTACT FACTORY 255 lb (116 kg) 285 lb (125 kg) SHIP: CONTACT FACTORY 389 lb (176 kg) 425 lb (193 kg)

CRATE DIMENSIONS: (L X W X H)

60" x 38" x 68"

(1524mm x 965mm x 1727mm)

DIMENSIONS: H x W x D

ITM2-48/CT EXTERIOR:

30-13/16" x 48" x 28-5/16" (782mm x 1219mm x 719mm)

ITM2-48 (STANDARD) EXTERIOR:

60-1/2" x 48" x 28-5/16" (1536mm x 1219mm x 719mm)

ITM2-48 (DELUXE) EXTERIOR:

60-1/2" x 67" x 31-3/16" (1536mm x 1701mm x 792mm)

SURFACE DIMENSIONS: (L x W)

42-3/4" x 19-15/16" (1086mm x 505mm)

INSTALLATION REQUIREMENTS

Unit must be installed level, and must not be installed in any area where it may be affected by steam, grease, dripping water, high temperatures, or any other severely adverse conditions.

CLEARANCE REQUIREMENTS

NO CLEARANCE REQUIRED

ITM2-48 ELECTRICAL

VOLTAGE	PHASE	CYCLE/HZ	AMPS	kw	PLUG CONFIGURATION
120	1	50/60	11	1.3	NEMA 5-15P 15A - 125V plug
230	1	50/60	6.8	17.2	CORD, NO PLUG

HEATED PRODUCT CAPACITY*

36 lb (16 kg) MAXIMUM

Twelve (12) chicken boats with dome cover DOME PACKAGE SIZE: APPROX. 7" x 10" (178mm x 254mm)

*FOR USE WITH PRE-PACKAGED ITEMS ONLY



W164 N9221 Water Street • P.O. Box 450 • Menomonee Falls, Wisconsin 53052-0450 • U.S.A. PHONE: 262.251.3800 800.558.8744 U.S.A./CANADA