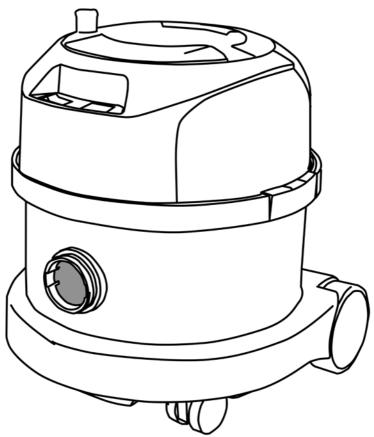






Original Instructions - Warning! Read instructions before using the machine.



AH0-AS0 + 601321, 601530/AST0/AH22-AS22

PPR 180-11

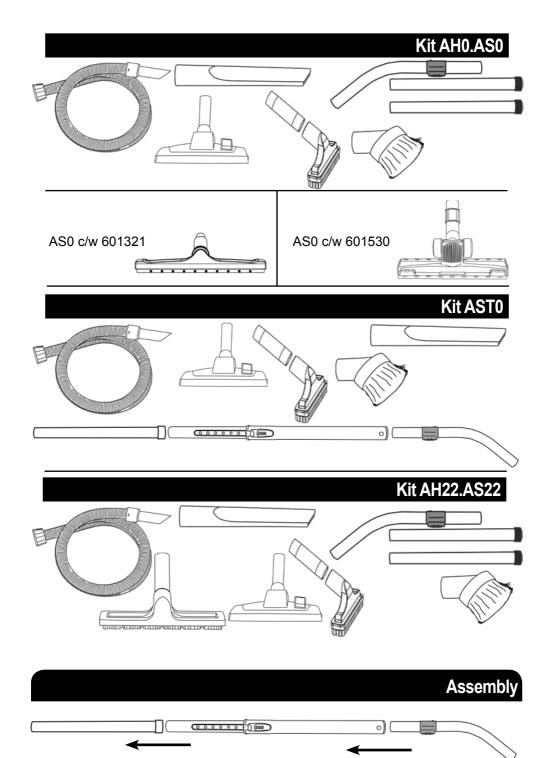
PPR 240-11

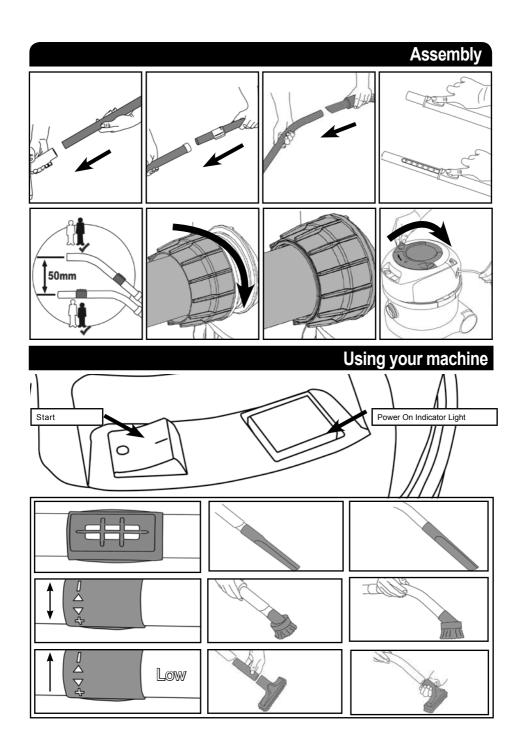
PPR 370-11

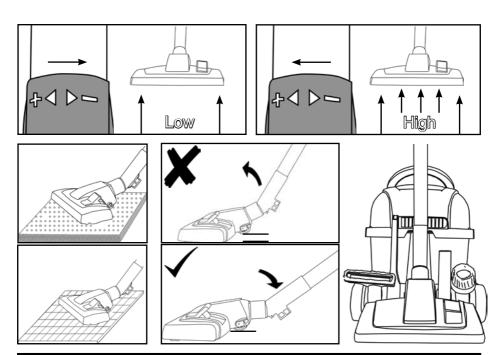
PPR 380-11






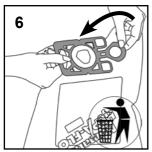




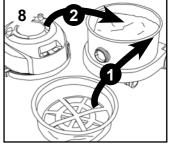


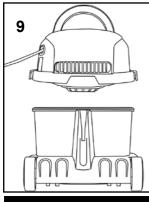
Cleaning

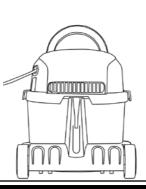


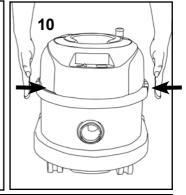




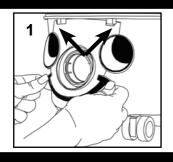


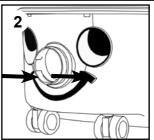




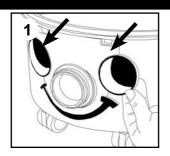


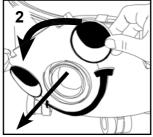
Fitting the Face



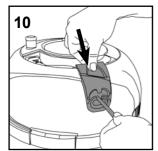


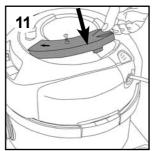
Removing the Face

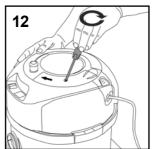




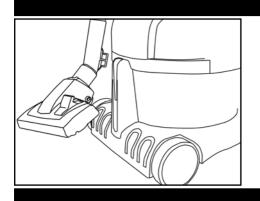
PPR Plugged Cable 5 2

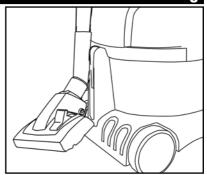




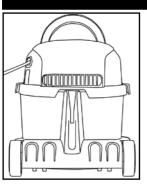


Wand docking

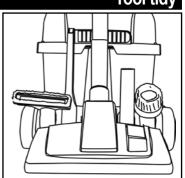




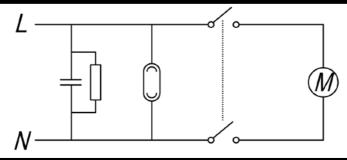
Tool tidy







Schematic Diagram



Replacement parts

TriTex Filter				
604165 TriTex-Filter				
HepaFlo Bags				
604015 NVM 1CH (Pack of 10) (180/240)				
604016	NVM 2BH (Pack of 10) (370/380)			

About your machine



2 Frequency

Rated Input Power

Weight (ready to work)

5 Company Name & Address

6 Model

Machine yr/wk Serial number

WEEE Logo

Protection Class 2 Symbol

CE Mark

Rating Label



Numatic International Ltd CHARD, ENGLAND TA20 2GB







PPE (personal protective equipment) That may be required for certain operations.

















Safety Footwear

Head Protection

Safety Gloves

Protective Clothina

Dust / Allergens Protection

Hi Vis Jacket

NOTE: A risk assessment should be conducted to determine which PPE should be worn.

Safety Critical Components

Mains leads:

HO5-V2V2-F 12.5 x 2 x 1.00 mm²

Caution Floor Sign

WEEE Legislation

(Waste, Electrical and Electronic Equipment)

Vacuum cleaner, accessories and packaging should be sorted for environmentally - friendly recycling.

(Only for EU Countries)

Do not dispose of vacuum cleaner into household waste! According to the European Directive 2012/19/EU on waste electrical and electronic equipment and its incorporation into national law

Vacuum cleaners that are no longer suitable for use must be separately collected and sent for recovery in an environmentally - friendly manner.



Failure to rectify the problem or in the event of a breakdown contact your Numatic dealer or the Numatic Technical helpline +44 (0)1460 269268

Keep the machine clean, including hoses and tubes.

Ensure the bag and filter are fitted.

Regularly examine the power cord.

Check dust bag frequently.

Check filters are clean.

Weekly - as daily and:-

Check for any worn or damaged parts and replace immediately.

Do not steam clean or pressure wash.



Information for DRY use Vacuum cleaners

WARNING!

Read the instruction manual before using the machine.

Operators shall be adequately instructed on the use of thier machine.

As with all electrical equipment, care and attention must be exercised at all times during use, in addition to ensuring that routine and preventative maintenance is carried out periodically to ensure safe operation.

Failure to carry out maintenance as necessary, including the replacement of parts to the correct standard could render this equipment unsafe and the manufacturer can accept no responsibility in this respect. Maintenance should only be carried out by a qualified person. This machine is for DRY USE only and must not be stored outside or used in wet conditions. The machine shall be disconnected from the mains by removing the plug from the supply socket during cleaning or maintenance and when replacing parts or converting the machine to another function.

The machine is not to be used by children or persons with reduced physical, sensory or mental capabilities, or lack of experience or knowledge, unless they have been given supervision or instruction

This appliance is intended to be cleaned and maintained by an adult.

Children being supervised are not to play with the machine.

This machine is not a toy.

CAUTION

This machine is not suitable for picking up hazardous or explosive dust.

Contact your local distributor if you require a machine capable of performing these tasks. Ensure that the filtration system fitted to the machine is suitable for the material being collected. This vacuum cleaner is intended for indoor use in the collection of dry materials.

This machine should be stored indoors only.

NOTES

The primary use for this machine is commercial, for example in hotels, schools, hospitals, factories, shops and offices.

This product complies with the requirements of clause 20 of IEC/EN 60335-2-69 Stability and Mechanical Hazards.

This vacuum cleaner is fitted with a thermal protection device. If the vacuum cleaner stops working, remove the plug from the wall before investigating where the fault lies.

If the vacuum cleaner has a blockage, switch off, remove the plug from the socket, inspect the floor tool, tubes and hose for debris. If the floor tool, tubes and hose are clear, replace the dust bag and clean the filter.

The vacuum cleaner should be inspected after use for damage.

Not suitable for the collection of biological hazards, hazardous, or explosive dusts.

The vacuum cleaner should be stored in a dry place.

DO

- Keep your machine clean including hoses and tubes.
- Change dust bag frequently.
- Keep filters clean.
- Keep diffuser filter (where fitted) clean.
- Use filter bags, they will enhance performance and help keep machine clean.
- Use a Numatic Original filter bag under fine dust conditions.
- Keep hoses and tubes clear.
- Replace any worn or damaged parts immediately.
- Only use the socket outlet on the machine for purposes specified in the instructions.
- Only use the brushes provided with the machine. The use of other brushes may impair safety.
- Regularly examine the power cord. If damage is found such as cracking or ageing the power cord must be replaced by a qualified person.
- Only replace the power cord with the correct Numatic approved replacement part.

DO NOT

- Pull on the cable to unplug the machine from the power supply.
- Use to suck up hot ashes or lighted cigarette ends.
- Use steam cleaners or pressure washers to clean the machine or use in the rain.
- Immerse in water for cleaning.
- Attempt machine maintenance or cleaning unless the power supply plug has been removed from the supply outlet.
- Do not use in wet environments or to collect wet materials.

EU. EC. EL. UE. ES: **Declaration of Conformity** Probláčení o shodě Konformitätserklärung Overensstemmelseserklæring Declaración de conformidad Vastavusdeklaratsinon Déclaration de conformité

Декларация за съответствие Δήλωση συμμόρφωσης Megfelelőségi nyilatkozat Dichiarazione di conformità Atitikties deklaracija Conformiteitsverklaring Samsvarserklæring Declaração de conformidade

Deklaracja zgodności Declaratie de conformitate Лектарация о соответствии Försäkran om överensstämmelse Iziava o skladnosti Vaatimustenmukaisuusvakuutus

/ Fabricant / производитель / Которквиротпс / Gyártó / Fabbricante / Gamintojas / Fabrikant / Produsent / Fabricante / Producent / Producător / производитель / Tillverkare / Proizvajalca / Valmistaja: Product: / Produkt / Produkt / Producto / Toodet / Produit / Προσγκτ / Προϊόν / Termék / Prodotto / Produktas / Artikel / Produkt / Produtos / Produkt / Produs / Tosap / Produkt / Izdelka / Tuote: Description: / Popis / Beschreibung / Beskrivelse / Descripción / Kirjeldus / La description / Οπисание / Περιγραφή / Leirás /

Descrizione / Apibudinimas / Omschrijving / Beskrivelse / Descrição / Opis / Descriere / Описание / Beskrivning / Opis / Kuvaus:

Manufacturer: / Výrobce / Hersteller / Fabrikant / Fabricante / Tootja

Numatic International Limited Chard Somerset, TA20 2G8, UK www.numatic.co.uk

PPR, PPT, PPH, NPR, NPT, HXL, PVT, NFR, NRP, PVR

Vacuum Cleaner - Commercial - Dry

GB We, Numatic hereby declare under our sole responsibility, that the abovementioned product(s) is/are in conformity with the following directives and standards.

CZ My, Numatic prohlašujeme na svou výlučnou odpovědnost, že výše uvedený výrobek je ve shodě s následujícími směrnicemi a normami.

DE Wir, Numatic erklären in alleiniger Verantwortung, dass das oben genannte Produkt den folgenden Richtlinien und Normen entspricht.

DK VI. Numatic erklærer hermed under eget ansvar at ovennævnte produkt(er) er i overensstemmelse med følgende direktiver og standarder.

ES Nosotros, Numatic declaramos baio nuestra única responsabilidad que el producto antes mencionado está en conformidad con las siguientes directivas y

EE Meie, Numatic Käesolevaga kinnitame ja kanname ainuisikulist vastutust, et eespool nimetatud toode on kooskõlas järgmiste direktiivide ja

FR Numatic déclare sous notre seule responsabilité que le produit mentionné cidessus est conforme aux directives et normes sulvantes.

BG ние, Numatic C настоящото декларираме на своя лична отговорност. че посочените по-горе продуктът е в съответствие със следните директиви и стандарти.

GR Εμείς, Numatic δηλώνουμε με αποκλειστική μας ευθύνη, ότι το προαναφερόμενο προϊόν συμμορφώνεται. με τις ακόλουθες οδηγίες και πρότυπα.

HU Mi, Numatic Kijelentjük, egyedüli felelősséggel, hogy a fent említett termék megfelel az alábbi irányelveknek és szabványoknak

IT Noi, Numatic dichiara sotto la propria responsabilità, che il prodotto di cui sopra è conforme alle seguenti direttive e norme.

LT Mes, "Numatic pareiškiu vienašališkos atsakomybės, kad pirmiau minėtas produktas atitinka šias direktyvas ir standartus

NL We verklaren Numatic hierbij op eigen verantwoordelijkheid, dat het bovengenoemde product voldoet aan de volgende richtlijnen en normen

NO Vi, Numatic erklærer herved under eget ansvar, at det ovennevnte produktet er i samsvar med følgende direktiver og standarder

PT Nós, a Numatic declaramos, sob nossa exclusiva responsabilidade, que o produto acima mencionado está em conformidade com as diretrizes e normas a seguir.

PL My, Numatic Niniejszym oświadczamy z pełną odpowiedzialnością, że wyżej wymieniony produkt jest zgodny z następującymi dyrektywami i normami.

RO Noi, Numatic Prin prezenta declarâm pe propria răspundere, că produșul mai sus mentionat este în conformitate cu următoarele standarde și directive.

RU ми, Нилфиск овим изјављујем под пуном одговорношћу, да наведеног производ је у складу са следећим директивама и стандардима.

SE Vi Numatic förklarar härmed under eget ansvar att ovan nämnda produkt överensstämmer med följande direktiv och normer.

SI Mi, Numatic izjavljamo s polno odgovornostjo, da je zgoraj omenjeni izdelek v skladu z naslednjimi smernicami in

FI Me. Numatic täten vakuutamme omalla vastuulla, että edellä mainittu tuote on vhdenmukainen seuraavien direktiivien ja standardien mukaisesti

2006/42/EC	Machinery Directive	EN60335-1:2012 + AC:2014 + A11:2014	
		EN60335-2-69:2012	
		EN62233:2008	
2014/30/EU	EMC Directive	EN55014-1:2006 + A1:2009 + A2:2011	
		EN55014-2:1997 + A1:2001 + A2:2008	
		EN61000-3-2:2014	
		EN61000-3-3:2013	
2009/125/EC	Ecodesign Requirements for	- 3-40-14 Jan-	
EU/666/2013	Vacuum Cleaners		
2011/65/EU	RoHS Directive		

Authorised Signatory: Mr. Allyn Boyes

Position: Development Manager

Numatic International Limited

Chard.

Somerset, TA20 2GB, UK

Signed:

Date: 21st Jan, 2019

	Dat								
	1	2	3	4	5	6			
180	8 L	31.4 m	7.6 kg	64 dB (A)	Class II	340 x 360 x 360 mm			
240	9 L		9.0 kg	Uncertainty		360 x 370 x 415 mm			
370	15L		10,0 kg	0.5 dB		360 x 370 x 510 mm			
380	15L		10.0 kg			360 x 360 x 510 mm			

Sound power level db (A)							
1	2	3	4	5	6		
Drum Size	Cleaning Range	Weight (Ready to work)	Sound Pressure	Protection Class	Dimensions		



Numatic International Limited, Chard, Somerset, TA20 2GB

Telephone: 01460 68600

Fax: 01460 68458

Specification subject to change without prior notice www.numatic.co.uk © Numatic International Limited