

# Diagram

# **Refrigerated Work Tables & Equipment Stands**

F17, F18, 18600 & F2000 SERIES MODELS

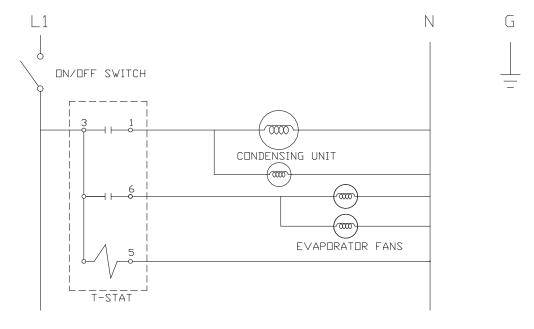
**F17C Series Self Contained Equipment Stands** 

F18WC Series Self-Contained Work Tables

**18600BUCM Series Self-Contained Work Tables** 

18600BSTM Series Self-Contained Work Tables With Backsplash

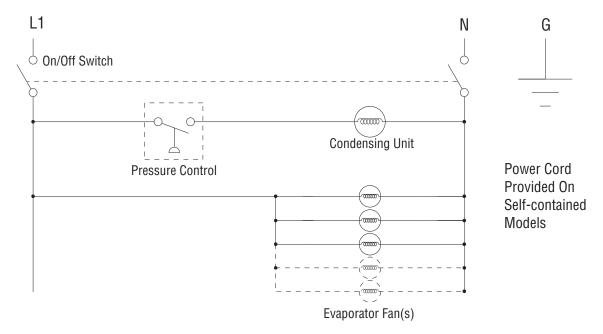
**F2900 Series Self Contained Low-Profile Equipment Stands** 







#### **F18WC-E Export Series Self-Contained Work Tables**

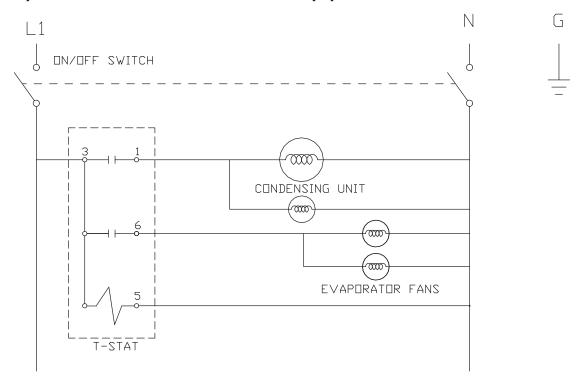


**F17C-E Export Series Self Contained Equipment Stands** 

**18600BUC-E Export Series Self-Contained Work Tables** 

18600BST-E Export Series Self-Contained Work Tables With Backsplash

### **F2900-E Export Series Self Contained Low-Profile Equipment Stands**

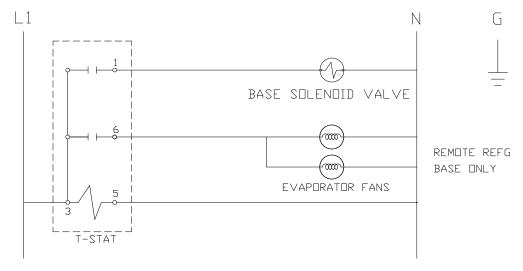




# **F17R Series Remote Equipment Stands**

#### **F18WR Series Remote Work Tables**

## **F2800 Series Remote Low-Profile Equipment Stands**



NOTE: Provided with 6.00" (15cm) leads from junction box for field connection.



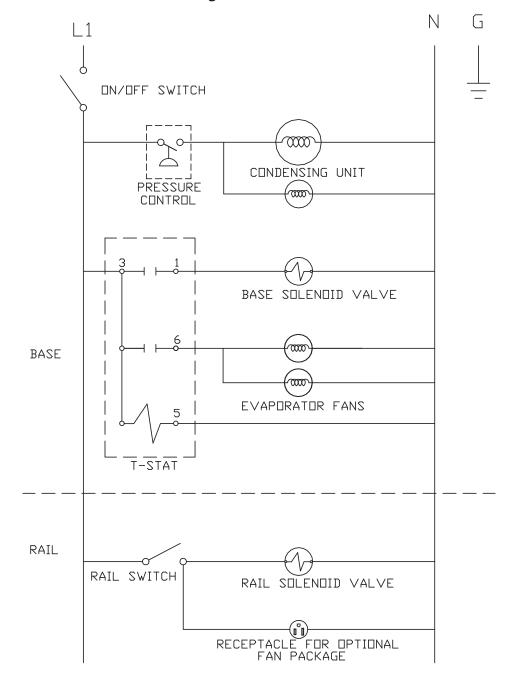


## F18MC Series Self-Contained Mega Top Tables

# **F18SC Series Self-Contained Salad Top Tables**

#### F18DC Series Self-Contained Quick Glance Rail

## F18RC Series Self-Contained Reduced Height Rail



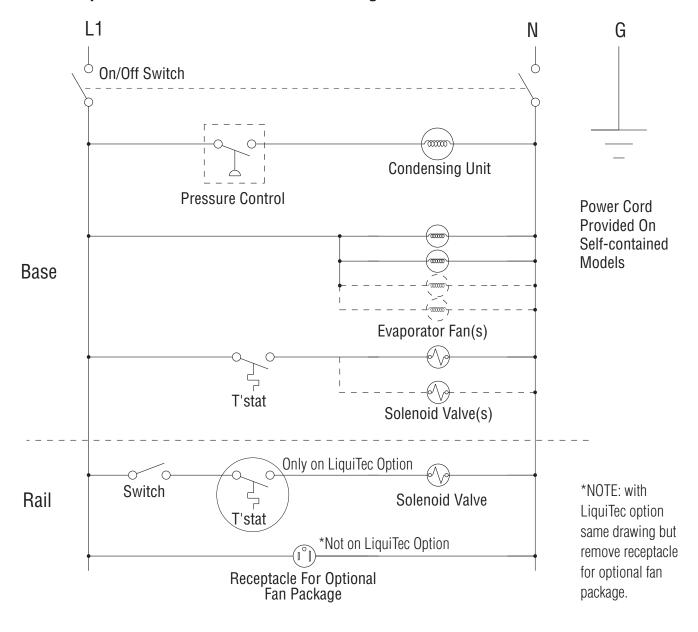


## F18MC-E Export Series Self-Contained Mega Top Tables

#### **F18SC-E Export Series Self-Contained Salad Top Tables**

#### F18DC-E Export Series Self-Contained Quick Glance Rail

#### F18RC-E Export Series Self-Contained Reduced Height Rail



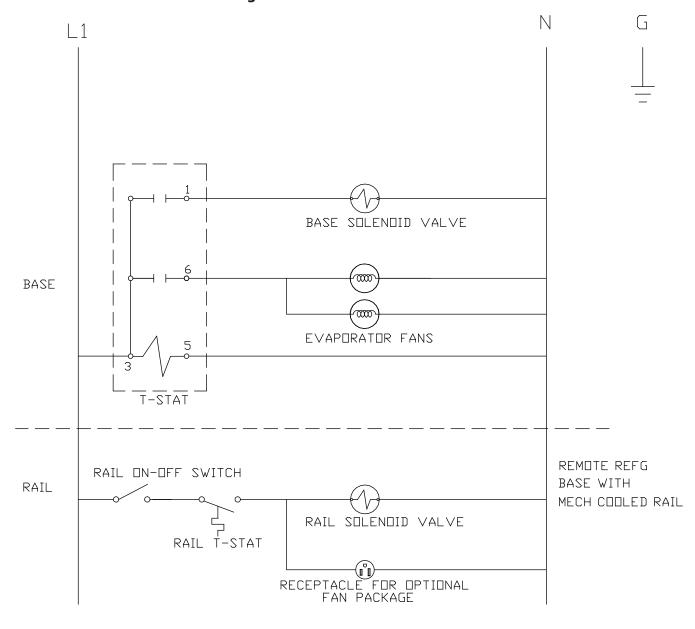


## **F18MR Series Remote Mega Top Tables**

## **F18SR Series Remote Salad Top Tables**

#### **F18DR Series Remote Quick Glance Rail**

#### F18RR Series Remote Reduced Height Rail





#### **F18PD Series Self-Contained Dual Rails**

