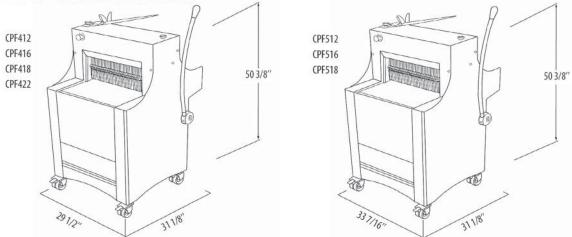
BREAD SLICERS



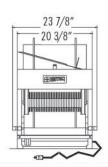
CPF SPECIFICATIONS

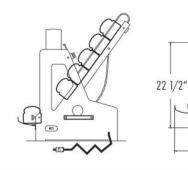
Model	Crated Weight Ib (kg)	Dimensions			Slices	Bread max	Bread max	Bread max	Motor	Electrical system				
		Witcol	D (ner)	Hinni	thickness	iength (corr)	width (see)	height (res)	HP	Volts	Amps	Phases	Re	NEMA
CPF412	580 lb (263)	29 1/2" (750)	31 1/8" (790)	50 3/8" (1280)	1/2" (12)	17 5/16" (440)	12 3/16" (310)	6 5/16" (160)	2/3	120	6	1	60	5-15P
CPF416	580 lb (263)	29 1/2" (750)	31 1/8" (790)	50 3/8" (1280)	5/8" (16)	17 5/16" (440)	12 3/16" (310)	6 5/16" (160)	2/3	120	6	1	60	5-15P
CPF418	580 lb (263)	29 1/2" (750)	31 1/8" (790)	50 3/8" (1280)	3/4" (18)	17 5/16" (440)	12 3/16" (310)	6 5/16" (160)	2/3	120	6	1	60	5-15P
CPF422	580 lb (263)	29 1/2" (750)	31 1/8" (790)	50 3/8" (1280)	7/8" (22)	17 5/16" (440)	12 3/16" (310)	6 5/16" (160)	2/3	120	6	1	60	5-15P
CPF512	660 lb (300)	33 7/16" (850)	31 1/8" (790)	50 3/8" (1280)	1/2" (12)	20 1/2" (520)	12 3/16" (310)	6 5/16" (160)	2/3	120	6	1	60	5-15P
CPF516	660 lb (300)	33 7/16" (850)	31 1/8" (790)	50 3/8" (1280)	5/8" (16)	20 1/2" (520)	12 3/16" (310)	6 5/16" (160)	2/3	120	6	1	60	5-15P
CPF518	660 lb (300)	33 7/16" (850)	31 1/8" (790)	50 3/8" (1280)	3/4" (18)	20 1/2" (520)	12 3/16" (310)	6 5/16" (160)	2/3	120	6	1	60	5-15P

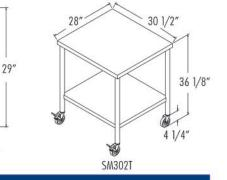
20 1/

27 5/8"

0







SM SERIES SPECIFICATIONS

Model	Crated Weight Ib (kg)	Dimensions			Slices	Bread max	Bread max	Motor	Electrical system					
		W (res)	D (eee)	H (see)	thickness (res)	length (see)	height (mo)	Motor HP	Volts	Amps	Phases	Hz	NEMA	
SM302	200 lb (91)	23 7/8" (606)	27 5/8" (702)	29″ (737)	5/8″ (16)	15″ (381)	5″ (127)	1/4 HP	120	6	1	60	5-15P	
SM302A	200lb (91)	23 7/8" (606)	27 5/8" (702)	29″ (737)	3/4" (19)	15″ (381)	5″ (127)	1/4 HP	120	6	1	60	5-15P	
SM302B	200lb (91)	23 7/8" (606)	27 5/8" (702)	29″ (737)	1/2″ (13)	15″ (381)	5″ (127)	1/4 HP	120	6	1	60	5-15P	
SM302C	200lb (91)	23 7/8" (606)	27 5/8" (702)	29" (737)	1″ (25)	15″ (381)	5″ (127)	1/4 HP	120	6	1	60	5-15P	



* Note: Not available in the province of Quebec.

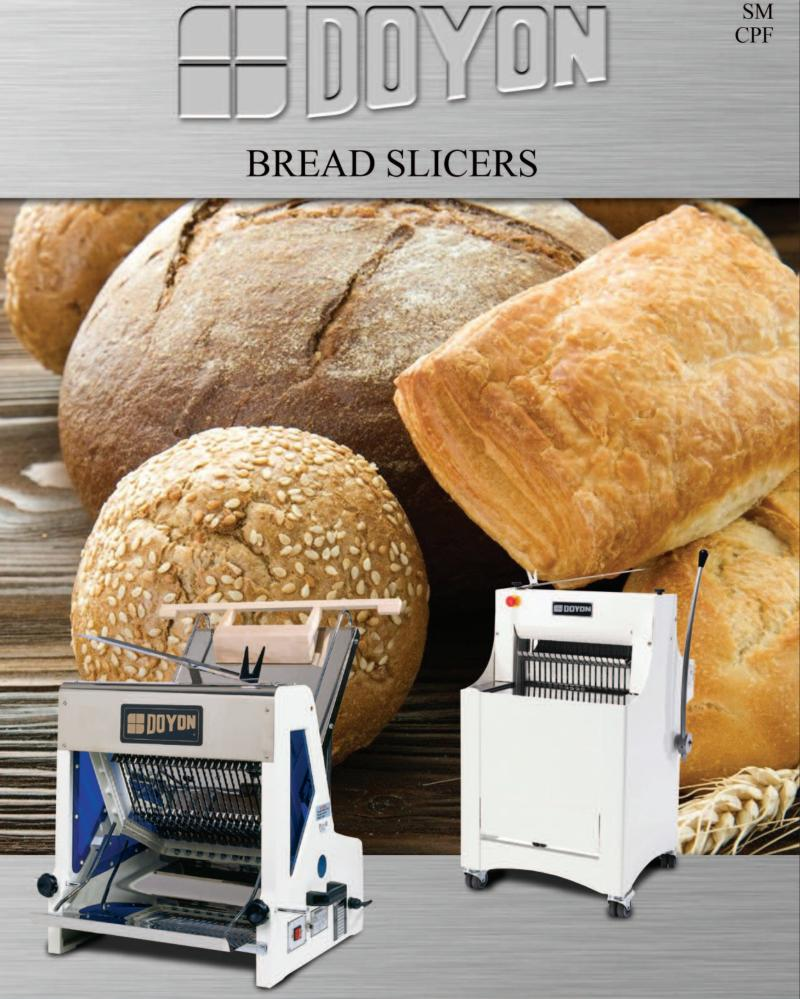


USA Office 5600 13th Street Menominee, MI 49858 sales@nu-vu.com

1-800-338-9886 Toll Free : 1-906-863-4401 Phone 1-906-863-5889 Fax www.nu-vu.com

Canada Office 1255 Rue Principale Linière, QC. GOM 1J0 sales@doyon.qc.ca

1-800-463-4273 Toll Free 1-418-685-3431 Phone 1-418-685-3948 Fax www.doyon.qc.ca



MODELS:

SM SERIES BREAD SLICER

DESCRIPTION

The Doyon SM Series bread slicer is simply your best buy for slicing up to 240 loaves per hour and saving space. It comes with a standard packing shelf on top and a loaf pusher. Loaves are fed through the slicer by a weight assisted gravity chute.



FEATURES, BENEFITS & WARRANTY

- Tabletop model
- Includes device for bagging breads
- · Crumb tray included
- Capacity of up to 240 loaves per hour
- 22" (559mm) long gravity infeed chute)
- Slices thickness:
 - SM302: 5/8" (16mm)
 - SM302A: 3/4" (19mm)
 - SM302B: 1/2" (13mm)
- SM302C: 1" (25mm)
- •Two year parts and one year labor limited warranty

OPTIONAL

- Additional bread pusher (PPTMT)
- Stainless steel table on casters (SM302T)

CPF SERIES BREAD SLICER

DESCRIPTION

Doyon's CPF Series are the most effective bread slicer on today's market. Slice up to 100 loaves per hour. It comes with a standard packing shelf and crumb drawer. Push the handle, put your bread and release the handle, slicer blades automatically start, breads are pushed through with a safety loaf pusher that passes each loaf completely through the slicer blades. The motor stops automatically when the loaf is sliced.

FEATURES, BENEFITS & WARRANTY

Slices thickness:

- Bread maximum length 17 5/16" (440mm)
- CPF412: 1/2" (12mm)
- CPF416: 5/8" (16mm)
- CPF418: 3/4" (19mm)
- CPF422: 7/8" (22mm)
- Bread maximum length 20 1/2" (520mm)
- CPF512: 1/2" (12mm)
- CPF516: 5/8" (16mm) - CPF518: 3/4" (18mm)







CPF416



CPF512

CPF516

- Floor model
- Crumb drawer is included
- Includes device for bagging breads
- · Capacity of up to 100 loaves per hour
- 4 casters (2 with locks)
- Motor only operates while cutting and automatically stops after bread has been cut
- Mechanically assisted infeed
- Progressive traction level
- •Two years parts and one year labor warranty





CPF518